## **HDFC Large Cap Fund Growth**

Morningstar® Category

India OE Large Cap

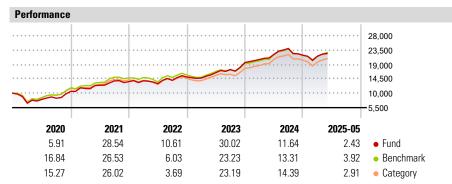
Morningstar® Benchmark

BSE 100 India TR INR Used throughout report Fund Benchmark Nifty 100 TR INR Morningstar Rating™

\*\*\*

## **Investment Objective**

To provide long-term capital appreciation/income by investing predominantly in Large-Cap companies. There is no assurance that the investment objective of the Scheme will be realized.



Risk Measures			
3Y Alpha	1.96	3Y Sharpe Ratio	0.87
3Y Beta	0.92	3Y Std Dev	13.01
3Y R-Squared	95.92	3Y Risk	Avg
3Y Info Ratio	0.53	5Y Risk	abv avg
3Y Tracking Error	2.82	10Y Risk	abv avg
Calculations use BSE 100 In	dia TR INR (	where applicable)	

Trailing Returns %	Fund	Bmark	Cat	Quarterly Returns %	01	02	03	04
3 Months	6.52	8.58	8.27	2025	-1.41	-	-	-
6 Months	3.94	5.54	4.30	2024	4.85	7.76	8.38	-8.82
1 Year	3.94	6.10	4.76	2023	-2.17	11.44	5.96	12.55
3 Years Annualised	21.77	20.55	20.42	2022	1.91	-6.37	7.94	7.40
5 Years Annualised	22.92	22.07	21.09	2021	8.40	8.80	10.79	-1.63

## Portfolio 31/05/2025





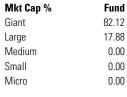
Net

96.75

0.00

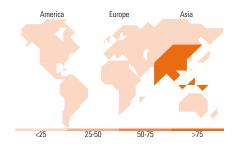
3.25

0.00





4.76



Top Holdings		
Holding Name	Sector	%
ICICI Bank Ltd		9.97
HDFC Bank Ltd		9.86
Bharti Airtel Ltd		5.87
Reliance Industries Ltd	<b>6</b>	5.59
Axis Bank Ltd	<b>₽</b>	5.40
NTPC Ltd	•	4.34
Kotak Mahindra Bank Ltd	<b>#</b>	4.04
Infosys Ltd		3.57
Larsen & Toubro Ltd	<b>‡</b>	3.48
Tata Motors Ltd	A	3.27
Assets in Top 10 Holdings %		55.39
Total Number of Equity Holdings		45
Total Number of Bond Holdings		0

Stock Sector Weightings %	Fund
<b>⁰</b> Cyclical	52.59
A Basic Materials	3.51
Consumer Cyclical	13.17
Financial Services	35.25
★ Real Estate	0.66
₩ Sensitive	29.87
Communication Services	6.08
<b>The Energy</b>	7.76
☼ Industrials	8.47
Technology	7.56
→ Defensive	17.55
Consumer Defensive	6.07
Healthcare	6.99
Utilities	4.49

World Regions %	Fund
Americas	0.00
United States	0.00
Canada	0.00
Latin America	0.00
Greater Europe	0.00
United Kingdom	0.00
Eurozone	0.00
Europe - ex Euro	0.00
Europe - Emerging	0.00
Africa	0.00
Middle East	0.00
Greater Asia	100.00
Japan	0.00
Australasia	0.00
Asia - Developed	0.00
Asia - Emerging	100.00

Fund Company	HDFC Asset Management
	Co Ltd

377,156.90 INR

 Share Class Size (mil)

 Domicile
 India

 Currency
 INR

 UCITS

 Inc/Acc
 Acc

 ISIN
 INF179K01BE2

Minimum Initial Purchase	100 INF
Minimum Additional Purchase	100 INR
Exit Load	1.00% - 0-1 years
	0.00% - >1 years
Expense Ratio	1.61%

(31/05/2025)

Total Net Assets (mil)

**Operations**